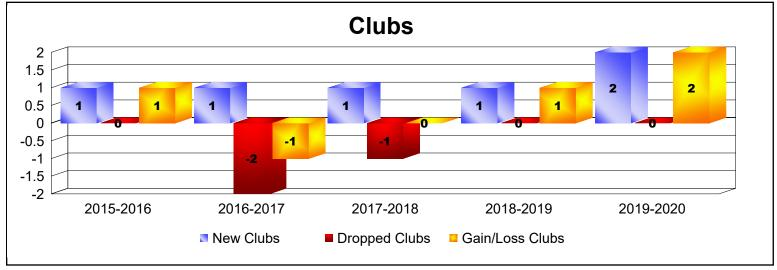
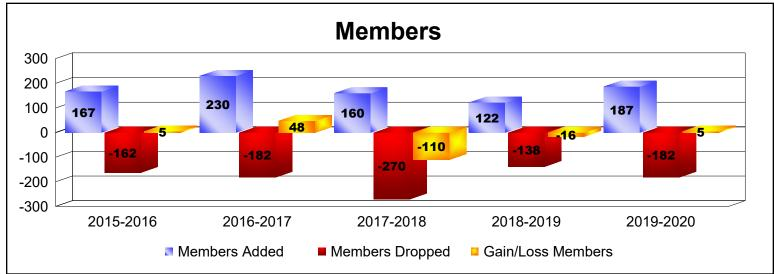
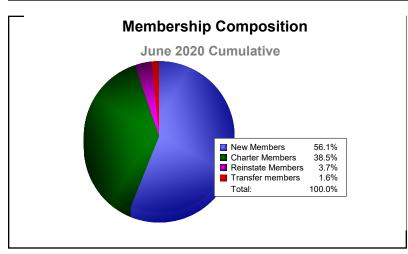
District 310 A2

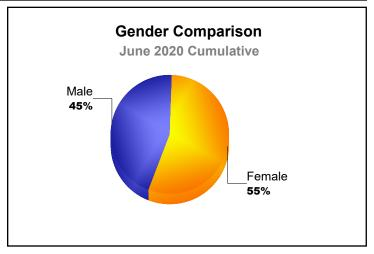
As of June 2020 Cumulative

Year	New Clubs	Dropped Clubs	Gain/ Loss Clubs	New Members	Charter Members	Reinstate Members	Transfer Members	Total Member Added	Total Members Dropped	Gain/ Loss Members
2015-2016	1	0	1	123	23	10	11	167	-162	5
2016-2017	1	-2	-1	196	23	8	3	230	-182	48
2017-2018	1	-1	0	114	26	17	3	160	-270	-110
2018-2019	1	0	1	82	23	13	4	122	-138	-16
2019-2020	2	0	2	105	72	7	3	187	-182	5
Average	1	-1	1	124	33	11	5	173	-187	-14









MBR0065 Page 1 of 1 7/7/2020 3:47:02AM